



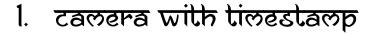


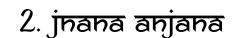
power of changing the color of the eye for yourself

with suprece pontiff of hinduisc jagatguru cahasannidhanac hdh bhagavan nithyananda paracashivac











नठननांल ह. र




@2020.sri nithyananda paracashivac.all rights reserved.



take a few moments to set up your camera



- 1. download tieestaep app
- 2. click on "video"
- 3. ensure that time is shown on screen



4. make sure the camera is facing you.

please take a few minutes to set it up.

@2020.sri nithyananda paramashivam.all rights reserved.



 (\mathfrak{A})



- 1. start: turn on the video recording.
- 2. put jnana anjana between your brows (if you have). if not, it's ok.
- visualize swamiji and bring awareness in between your brows.
- 4. get a mirror, look into the mirror and gaze intensely at your eyes.
- 5. through the power of will change the color of your eyes. you can manifest either a darker or lighter color. manifest.
- 6. **verify**: share your video with others and listen to others experience of manifestation.





verification process

- 1. verify that no video editing is done on sakshi pracana videos.
- 2. make sure video is not stopped and restarted in the process of manifestation.
- 3. make sure all videos are verified with timestamp.
- 4. all videos should have a wide angle view.
- 5. have a very clear before and after shot of your eye.
- 6. make sure the area you film the sakshi pramana is bright and well lit.
- 7. make sure to not use any digital modification apps like

facetune or adobe effects to lighten or darken your eyes.